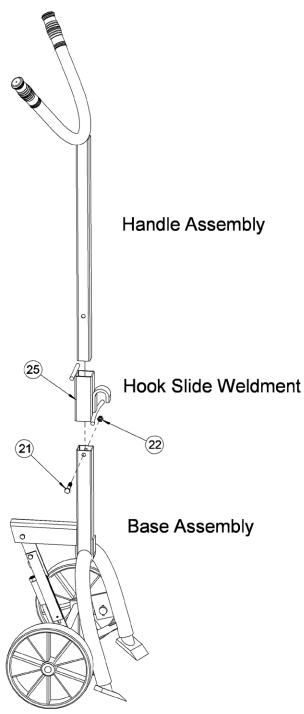


Model 155 2-Wheel Drum Truck

Parts List and Diagram for Model 155 Drum Hand Truck Manufactured 01/2018 to _____

- Slide the Handle Assembly tube through the Hook Slide Weldment (item 25) and into the Base Assembly tube and align drilled holes.
- Insert bolt (item 21) through the aligned holes and secure with Lock Nut (item 22) to fasten the Handle Assembly to the Base Assembly.

Note: Hook Slide Weldment slides freely on the Handle Assembly tube to engage the upper rim of your drum.






WARNING: This product can expose you to chemicals including barium sulfate, cobalt, titanium dioxide, and 2-methylimidazole, which are known to the State of California to cause cancer, and bisphenol-A, which is known to the State of California to cause birth defects or other reproductive harm. For more information go to www.P65Warnings.ca.gov





service@morsedrum.com







Model 155

2-Wheel Drum Truck

Parts List and Diagram for Model 155 Drum Hand Truck Manufactured 01/2018 to _____

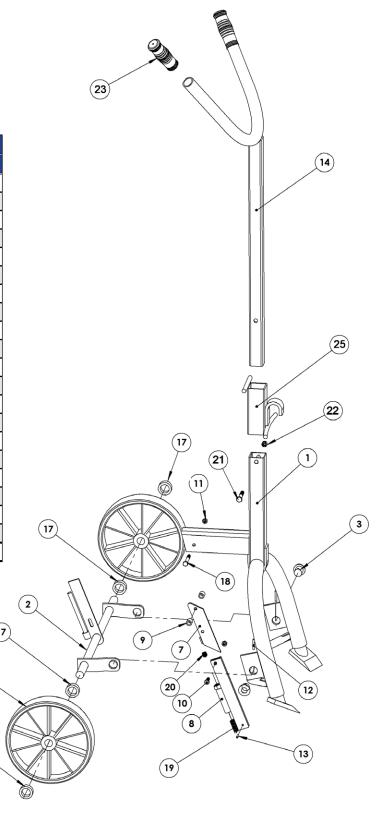
For replacement parts, please contact your Morse dealer. When ordering parts, please specify:

- · Part number and description
- Model number

Find model number and serial number on metal name plate attached to frame.

Morse Model 155			
ITEM	QTY	PART#	DESCRIPTION
1	1	3972-P	BASE WELD, 155
2	1	1969-P	AXLE WELD, 155
3	2	1971-P	PEG WELD, 155
7	1	1962-P	BEVEL LINK, 155
8	1	1970-P	STAND WELD, 155
9	2	1968-P	TUBING, 5/8 OD X .688 90 155
10	1	35-P	HHCS, 5/16-18 X 1 GR2
11	2	491-P	NUT, 5/16-18 REV HEX LOCK
12	2	64-P	ROLL PIN, 3/16 X 1-1/4
13	1	176-P	ROLL PIN, 3/16 X 3/4
14	1	3970-P	HANDLE WELD, 152, 153, 155
15 *	2	702-P	WHEEL, RUBBER, 10", 7/8" BORE
17 *	4	1850-P	COLLAR, 7/8" ID, 201B
18	1	1954-P	HHCS, 5/16-18 X 2-1/2 GR2
19	1	1110-P	SPRING, COMPRESSION, 155
20	1	1007-P	SET SCREW, 1/2-13 X 3/4 CUP
21	1	82-P	HHCS, 3/8-16 X 2-1/4 GR2
22	1	1169-P	NUT, 3/8-16 REV HEX LOCK
23	2	83-P	GRIP, HANDLE, 1-1/4 X 4-1/2
25	1	1947-P	HOOK SLIDE WELD, 152

^{*} Recommended spare parts.



(15)

(17)